
## How to Copy and Paste

This simple instruction involves:



Step 1: Take your mouse or touchpad, and place your cursor at the beginning of the text

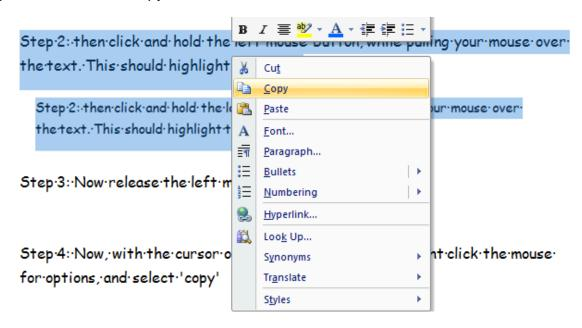
Step·1:·Take·your·mouse·or·touchpad,·and·place·your·cursor·at·the·beginning·of·the·text9

Step 2: then click and hold the left mouse button, while pulling your mouse over the text. This should highlight the text

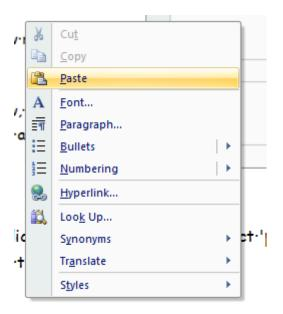
Step·2:·then·click·and·hold·the·left·mouse·button;·while·pulling·your·mouse·over· the·text.·This·should·highlight·the·text

Step 3: Now release the left mouse button.

Step 4: Now, with the cursor over the highlighted text, right click the mouse for options, and select 'copy'



Step 5: right click your mouse again, and select 'paste' and you will have copied and pasted the text. :-)



This is copy and paste..so it copy's it..but you can use cut and paste..But instead of copying it..it cuts-so takes it away and pastes it in a different place.



Shortcuts---to highlight text place cursor at the beginning of the text and press ctrl and a at the same time.

To copy press ctrl and c at the same time

To paste press ctrl and v at the same.